# IT'S









# How to make Energy Efficient Buildings more Visible and Attractive?

Introductory Remarks: Susanne Dyrbøl, President of EuroACE

Moderator: Geoff MEADE, Meade Davis Communications

- Quiz Session 1: The Commission Buildings Are they in line with EU Directives?

  Gabor Toth, Head of Sector at the Unit 'Technical services, Building management' –

  Office des Infrastructures et Logistique à Bruxelles, European Commission
- Quiz Session 2: Energy Performance Certificates—What role, challenges, future?

  Bogdan Atanasiu, Head of Research, Buildings Performance Institute Europe
- Quiz Session 3: Energy Efficient Buildings— Multiple benefits and need for ambition James Drinkwater, World Green Building Council-European Regional Network Ingrid Reumert, Vice-President, Public Affairs & Sustainability, Velux

**Conclusions**: Adrian Joyce, Secretary General of EuroACE















































### "Quizzing the Stakeholders"

How to make Energy Efficient Buildings more Visible and Attractive?



### **Introductory Remarks:**

Susanne DYRBØL, President, EuroACE

### "Quizzing the Stakeholders"

How to make Energy Efficient Buildings more Visible and Attractive?



# The Commission Buildings – Are they in line with EU Directives? Gabor TOTH,

Head of Sector at the Unit *Technical services*, *Building management* in the Office for Infrastructure and Logistics in Brussels (OIB) European Commission









# The Commission buildings

ARE THEY IN LINE WITH EU DIRECTIVES

# **TÓTH Gábor**

head of sector

Technical services, Building management





### Are the Commission buildings in line with EU Directives?

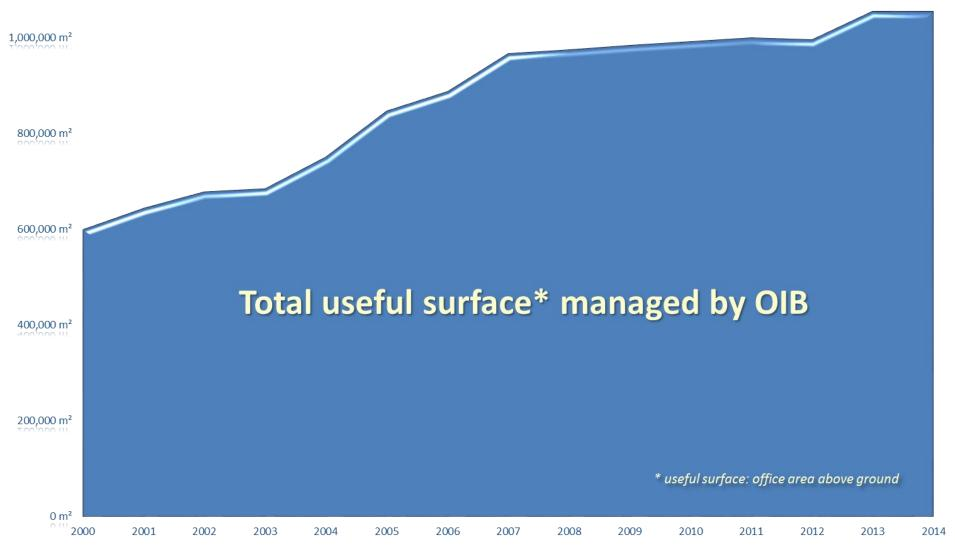




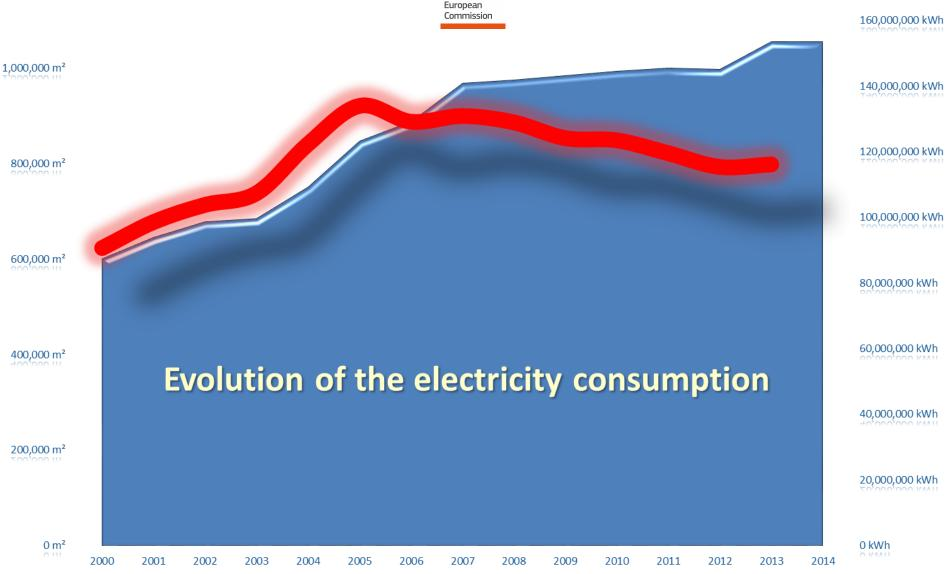
# Commission building park

- 73 buildings (67 to 75)
- 1,000,000 m<sup>2</sup> useful area (above ground)
- mixed ownership structure
  - 10 buildings owned
  - 5 can be considered as owned
  - rest under more or less more exotic constructions
- 2 buildings in Flanders, rest in Brussels Region
- 370 GWh primary energy consumption
- 15 M€ annual energy cost

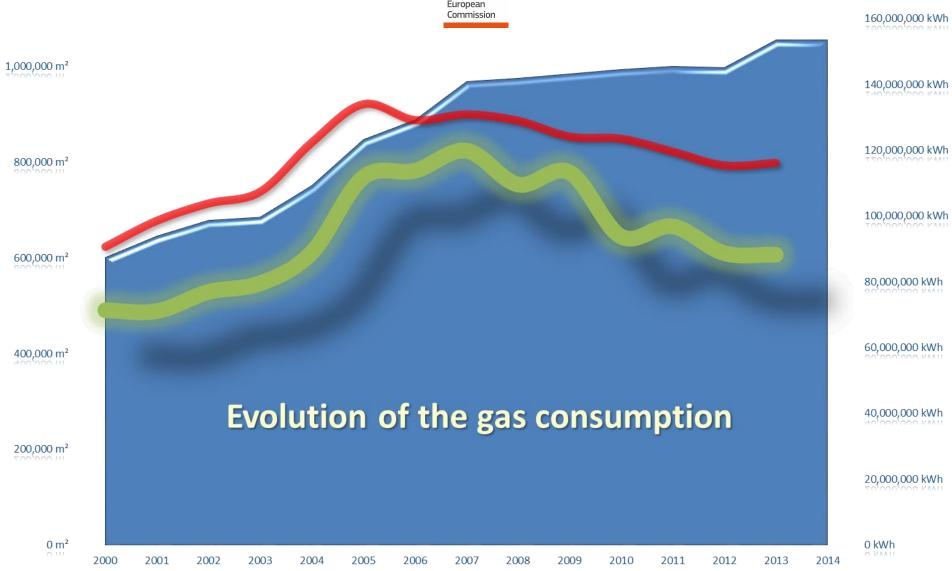


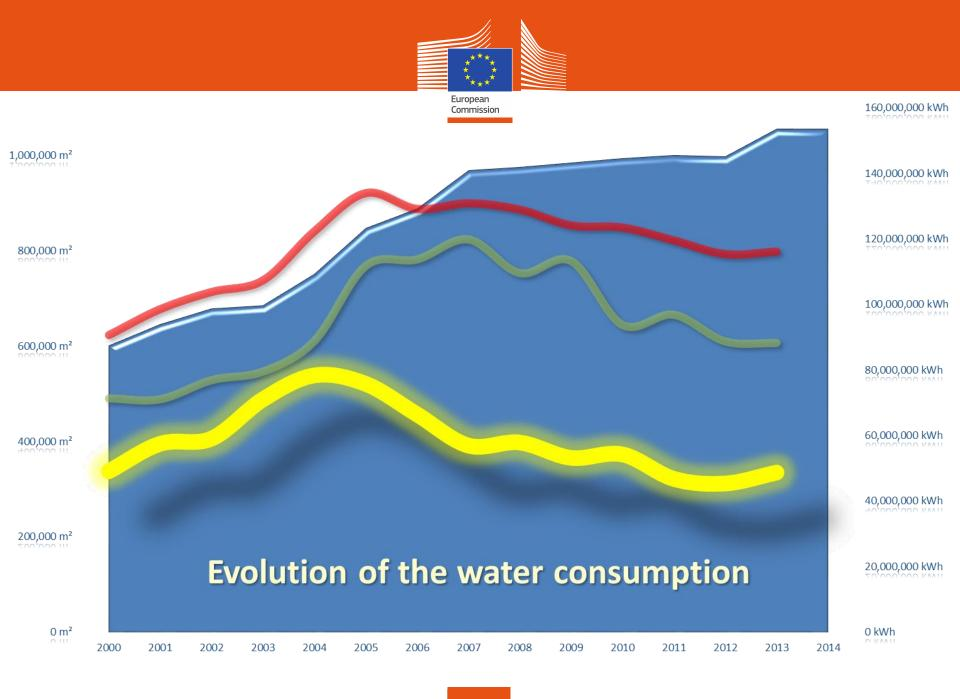




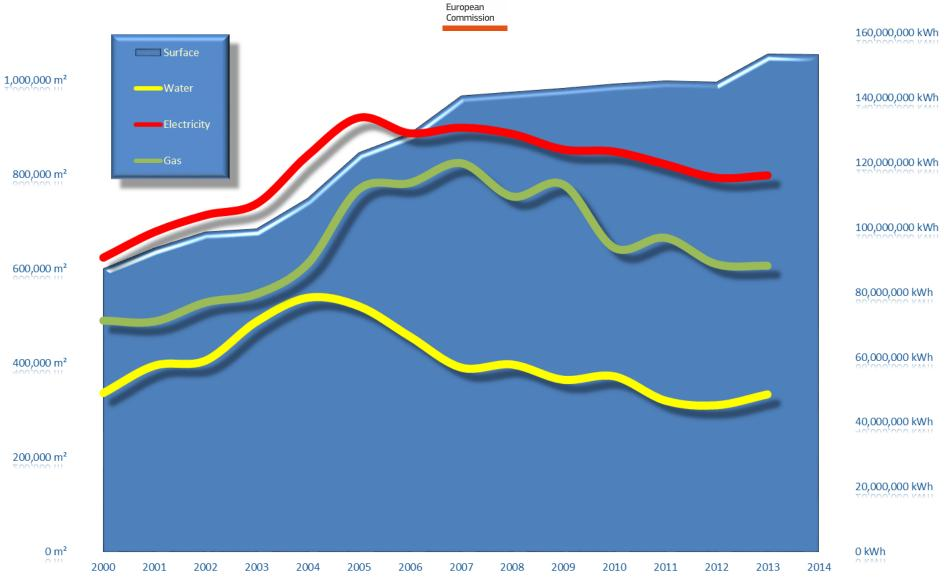




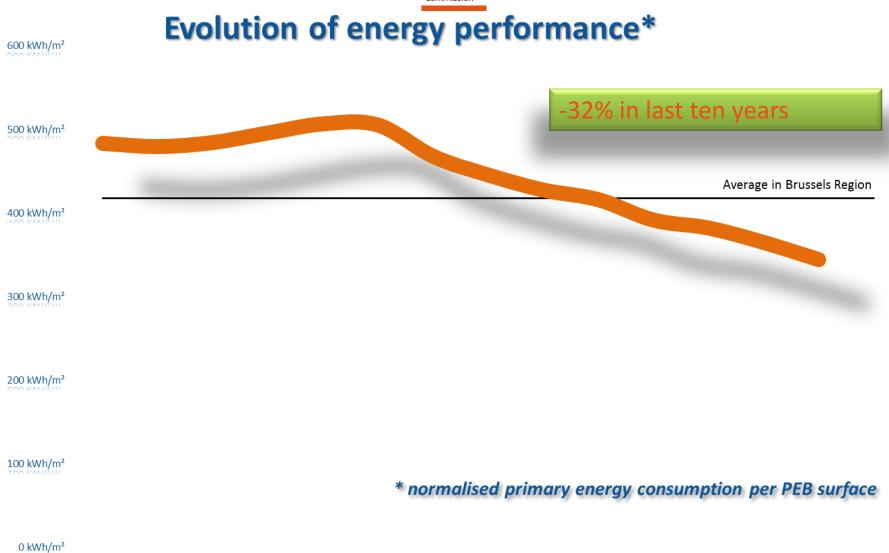












| 1000 | 1000 | 1000 | 1000 | 1000 | 1000 | 1000 | 1000 | 1000 | 1000 | 1000 | 1000 | 1000 | 1000 | 1000 | 1000 | 1000 | 1000 | 1000 | 1000 | 1000 | 1000 | 1000 | 1000 | 1000 | 1000 | 1000 | 1000 | 1000 | 1000 | 1000 | 1000 | 1000 | 1000 | 1000 | 1000 | 1000 | 1000 | 1000 | 1000 | 1000 | 1000 | 1000 | 1000 | 1000 | 1000 | 1000 | 1000 | 1000 | 1000 | 1000 | 1000 | 1000 | 1000 | 1000 | 1000 | 1000 | 1000 | 1000 | 1000 | 1000 | 1000 | 1000 | 1000 | 1000 | 1000 | 1000 | 1000 | 1000 | 1000 | 1000 | 1000 | 1000 | 1000 | 1000 | 1000 | 1000 | 1000 | 1000 | 1000 | 1000 | 1000 | 1000 | 1000 | 1000 | 1000 | 1000 | 1000 | 1000 | 1000 | 1000 | 1000 | 1000 | 1000 | 1000 | 1000 | 1000 | 1000 | 1000 | 1000 | 1000 | 1000 | 1000 | 1000 | 1000 | 1000 | 1000 | 1000 | 1000 | 1000 | 1000 | 1000 | 1000 | 1000 | 1000 | 1000 | 1000 | 1000 | 1000 | 1000 | 1000 | 1000 | 1000 | 1000 | 1000 | 1000 | 1000 | 1000 | 1000 | 1000 | 1000 | 1000 | 1000 | 1000 | 1000 | 1000 | 1000 | 1000 | 1000 | 1000 | 1000 | 1000 | 1000 | 1000 | 1000 | 1000 | 1000 | 1000 | 1000 | 1000 | 1000 | 1000 | 1000 | 1000 | 1000 | 1000 | 1000 | 1000 | 1000 | 1000 | 1000 | 1000 | 1000 | 1000 | 1000 | 1000 | 1000 | 1000 | 1000 | 1000 | 1000 | 1000 | 1000 | 1000 | 1000 | 1000 | 1000 | 1000 | 1000 | 1000 | 1000 | 1000 | 1000 | 1000 | 1000 | 1000 | 1000 | 1000 | 1000 | 1000 | 1000 | 1000 | 1000 | 1000 | 1000 | 1000 | 1000 | 1000 | 1000 | 1000 | 1000 | 1000 | 1000 | 1000 | 1000 | 1000 | 1000 | 1000 | 1000 | 1000 | 1000 | 1000 | 1000 | 1000 | 1000 | 1000 | 1000 | 1000 | 1000 | 1000 | 1000 | 1000 | 1000 | 1000 | 1000 | 1000 | 1000 | 1000 | 1000 | 1000 | 1000 | 1000 | 1000 | 1000 | 1000 | 1000 | 1000 | 1000 | 1000 | 1000 | 1000 | 1000 | 1000 | 1000 | 1000 | 1000 | 1000 | 1000 | 1000 | 1000 | 1000 | 1000 | 1000 | 1000 | 1000 | 1000 | 1000 | 1000 | 1000 | 1000 | 1000 | 1000 | 1000 | 1000 | 1000 | 1000 | 1000 | 1000 | 1000 | 1000 | 1000 | 1000 | 1000 | 1000 | 1000 | 1000 | 1000 | 1000 | 1000 | 1000 | 1000 | 1000 | 1000 | 1000 | 1000 | 1000 | 1000 | 1000 | 1000 | 1000 | 1000 | 1000 |



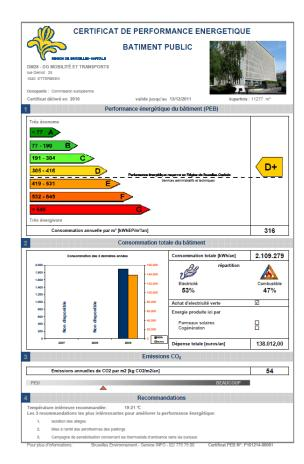
### **Evolution of water performance**





# Directive 2002/91/EC

- Energy Performance of Buildings
- transposed in Brussels: May 2010
- 1<sup>st</sup> public body to certify a building: Commission (DM28)
- 1<sup>st</sup> public body to submit complete building park: Commission





# Directive 2002/91/EC cont'd

**A** 

**■** B+

**■** B-

**∠** C+

**∠** C

**C**−

**■** D+

M D

MD-

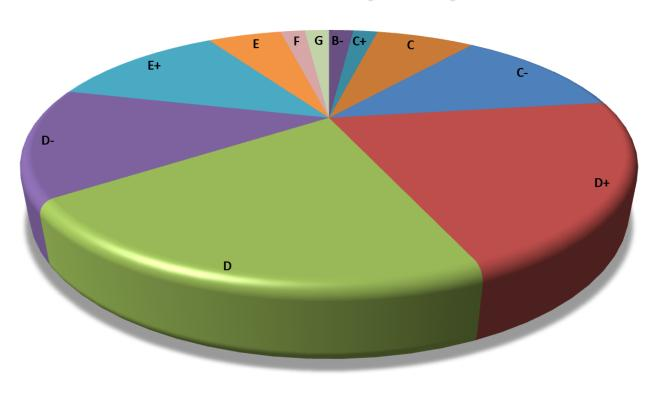
**E**+

**E** 

Z E-

MF

 $\mathbf{M}$  G





# Directive 2012/27/EU

- Article 5 covers 15 buildings
- annual requirement for the Commission
  - 7,851 m<sup>2</sup> to renovate or
  - 892,637 kWh to save (1%; *Brussels* → 0,13%)
- implementation plan submitted to EC in April
  - 4 buildings to renovate
  - 1 building to abandon without replacement
  - 3.6 GWh energy to save (plan foresees 7 GWh)



# Conclusion





# Thank you

TÓTH Gábor, gabor.toth@ec.europa.eu



# **Energy Performance Certificates – What role, challenge, future?**

Bogdan ATANASIU,

Head of Research, BPIE









# **Energy Efficien**t Buildings – Multiple Benefits and need for ambition

James DRINKWATER, WGBC - ERN Ingrid REUMERT, VELUX A/S

# **Productivity Potential**





**Mental Function** & Memory 10-25% **BETTER** 





Call Processing **FASTER** 

SHORTER

**DAYLIGHT** 



and learn 20-26% **FASTER**  MORE PRODUCTIVE





15-40% **INCREASE** 

in Retail Sales

**SYSTEMS** Productivity Increases by



from better lighting





from individual temperature control











# **Emerging Market Trends**

Table 1: Importance sustainability categories

Source: Jones Lang LaSalle, 2013

| Position | 2010                  | 2013                  |
|----------|-----------------------|-----------------------|
| 1        | Energy                | Health and Well-being |
| 2        | Health and Well-being | Energy                |
| 3        | Water                 | Transport             |
| 4        | Material              | Waste                 |
| 5        | Waste                 | Pollution             |
| 6        | Pollution             | Water                 |
| 7        | Transport             | Materials             |
| 8        | Management            | Management            |
| 9        | Land use and ecology  | Land use and ecology  |



Real value in a changing world

Table 2: Top 5 most mentioned sustainability measures

| Position | 2013                                             |
|----------|--------------------------------------------------|
| 1        | Daylight access for visual comfort               |
| 2        | Better internal (natural) air quality            |
| 3        | Ability to measure and modify energy consumption |
| 4        | Flexible lay-out possibilities                   |
| 5        | Good public transport in immediate surroundings  |

Source: Jones Lang LaSalle, 2013



# Health, wellbeing and productivity

A new WorldGBC project – measuring impact and sharing best practice













**SKANSKA** 

"...there is still some way to go before this kind of evidence informs investment decisions."



# **Energy Efficien**t Buildings – Multiple Benefits and need for ambition

James DRINKWATER, WGBC - ERN Ingrid REUMERT, VELUX A/S



# **Energy Efficient Buildings**

# - From a costumer perspective

Ingrid Reumert, VP Public Affairs & Sustainability, VELUX A/S

Ingrid.Reumert@velux.com
Twitter: @Ingridreumert
VELUX Group

# Energy consumption 2050 Buildings, globally

Key Findings from the Intergovernmental





In 2010, buildings accounted for 32% of global final energy use.



In 2010, buildings accounted for 19% of all GHG emissions.



CO<sub>2</sub> emissions in the building sector could double or triple by 2050.





# Save energy, the next holidays, new kitchen or child education?







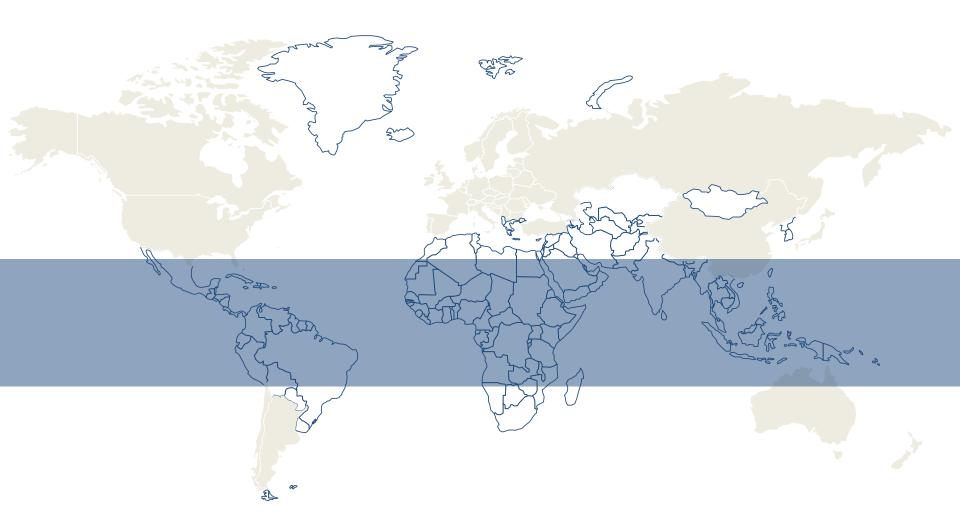


## We need a revolution



- But where is the ignition?
- How to trigger renovation of buildings in Europe?
- Without making the mistakes of the past
- We need a bottom up movement
- What do the customers want?

### Our customers are all over the world



### Mega trends influence consumers' everyday life

Climate change

Urbanisation



Digitalisation



Sustainability



Globalisation

Health & wellness

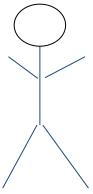


Ageing populations

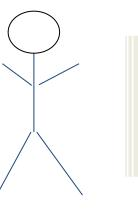
Individualisation




And the recession...



Consumers



Gas Charges Reducing the **Energy Bill** 



Baby Boomers Future **Proofing their Homes** 





**Home Security** Expanding



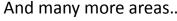
Protection from **Unhealthy Air** 



Children in Focus



Do It Yourself DYI Health



### Consumers are still marked by the recession

- Recent global survey, Boston Consulting Group\*
- 59% of consumers in developed economies are anxious about the future, and nearly half do not expect economic improvement in the next few years
- 43% either do not feel financially secure or believe they are in financial trouble
  - However, consumer confidence has increased in 21 out of 32 European markets in Q1 2014\*\*
  - Household saving rate stable in Europe in 2013\*\*\*

Household saving rate (seasonally adjusted)



<sup>\*</sup> Boston Consulting Group, October, 2013. Survey includes 23 000 respondents across Australia, Canada, France, Germany, Italy, Japan, Spain, the UK, and the US

<sup>\*\*</sup> Nielsen Global Consumer Confidence Survey, Q1, 2014

<sup>\*\*\*</sup> Eurostat newsrelease euroindicators, 14/2014, 28 January 2014

## Trends for consumers

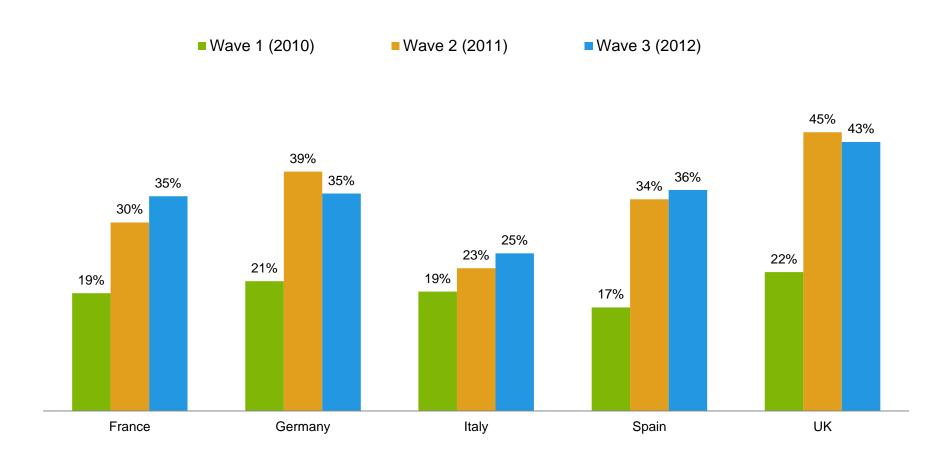
Trading up "my home"
EXHIBIT 5 | Consumers Reported Trading Down on Dining Out and Luxury Goods, and Trading Up



Trading up in areas related to home, family and health

Trading down on luxury and "frills"

## Rising interest in home improvements across Europe



Q: "How often do you make home improvements?"

Chart shows percentage of respondents answering "several times a year"



### Comfort and health

- key driver for trading up?

| GERMANY*                          | Amount of 1st priorities | Amount of 2nd priorities | Amount of 3rd priorities |
|-----------------------------------|--------------------------|--------------------------|--------------------------|
| Comfort, Well being and<br>Health | 12                       | 2                        | 1                        |
| Energy consumption                | 2                        | 12                       | 1                        |
| Environmental concerns            | 1                        | 1                        | 13                       |

|                     | FRANCE*                           | Amount of 1st priorities | Amount of 2nd priorities | Amount of 3rd priorities |
|---------------------|-----------------------------------|--------------------------|--------------------------|--------------------------|
| *Note:<br>Prioritis | Comfort, well being and<br>Health | 8                        | 4                        | 2                        |
|                     | Energy consumption                | 5                        | 9                        | 0                        |
|                     | Environment concerns              | 1                        | 1                        | 12                       |

# What is at stake? Health and indoor comfort

 10-50 % of the indoor environments where people live, work and play in Europe are damp (estimated by WHO 2009\*)

#### Productivity & learning abilities

- The learning abilities of children can be improved by up to 15%\*\*
- Improved productivity (the productivity of adults can be improved by up to 15%\*\*\*

#### Asthma/allergy

- Humid buildings are known to cause health problems such as allergies and asthma\*\*\*\*
- 87% of Europeans think asthma and allergy are a serious problem (Eurobarometer, 2013)

#### General well-being

- Can be affected by dampness in buildings which among others cause \*\*\*\*\*
  - · Cough, wheeze and bronchitis

<sup>\*</sup> World Health Organisation, 2009: "Damp and Mould. Health risks, prevention and remedial actions"

<sup>\*\*</sup> Wargocki, P., and Wyon, D.P. (2013) Providing better thermal and air quality conditions in school classrooms would be cost-effective, Building and Environment, 59, 581-589.

<sup>\*\*\* &</sup>quot;A Literature Review of the Effects of Natural Light on Building Occupants", L. Edwards and P. Torcellini, National Renewable Energy Laboratory, U.S. Department of Energy, 2002.

<sup>\*\*\*\*</sup>P. Wargocki, J. Sundell, W. Bischof, et al., Dampness in Buildings and Health (NORDDAMP), Indoor Air, vol. 11, no. 2, pp. 72-86, 2001.

<sup>\*\*\*\*\*</sup> Sundell, 1999; Bornehag et al., 2001

### 21 experiments 2005-2013

Enargy comfort Q. anvironment

## TOMORROW'S BUILDINGS

21

"Lalways say that our first impression when we moved into the house, was an excellent air environment. One of the nicest aspects about this house was the incredible amount of daylight, which we get into this house. Rarely, do we turn on lights in the house during the day."

David Smith, Smith Residence

01 Torzhkovskaya Street, St. Petersburg

02 Soltag, Copenhagen

03 Atika, Bilbao

04 VELUXlab, Milan

05 VELUX House, COP15, Copenhagen

06 Home for Life, Århus

07 Green Lighthouse, Copenhagen

08 Sunlight house, Vienna. 09 Licht/Aktiv Haus, Hamburg

10 Maison Air et Lumiere, Paris

11 CarbonLight Homes, Kettering

12 Osram Culture Center, Copenhagen

13 Guldberg School Copenhagen Solar Prism, Albertslund

15 Russian Active House, Moscow

16 Solhuset, Hørsholm

17 ISOBO aktiv, Stavanger

18 Future Active House, Trondheim

19 Smith Residence, St. Louis. 20 De Poorters, Montfoort

21 Great Gulf Active House, Toronto

D&A AUTUWN 2013 I ISSUE 20

"The Future Active House project is very much in line with our purpose: to encourage initiatives with highambitions and creative solutions."

Gry Kongsit, Senior Advisor at Husbanken, about Future Active House

18

"It's especially great to wake up and see the world waking up with you. Not only is the sun rising, but people are starting to move around, dogs are barking and running in the distance and the shadows are disappearing."

Asja Dunaevskaya, Russian Active House





"We can sit and relax outside as early as March because the wood absorbs the heat of the sun and releases it again."

Dorfstetter family Surlighthouse blog



### 21 experiments 2005-2013



## A gap to be chased

Energy Efficiency and healthy buildings to go hand in hand

Customer wishes
Buildings that support consumers health
and comfort with low energy costs

EE and health go hand in hand Indoor comfort to be further included in EPBD Healthy buildings Green paper to come?

Existing building mass status

High energy consumption

Challenges with e.g. dampness & overheating



Legislative focus
Lack of requirements in EU and
national regulation that support
energy efficiency and healthy
buildings

### Read and view more

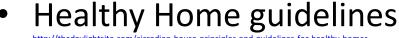
• Sustainable Living in Buildings

www.velux.com/sustainable living



- Facts & Figures CR Report
- Active House newsletter & comm
- Daylight & Architecture #20

http://da.velux.com/current\_issue/tomorrows-houses-today



http://thedaylightsite.com/circadian-house-principles-and-guidelines-for-healthy-home


















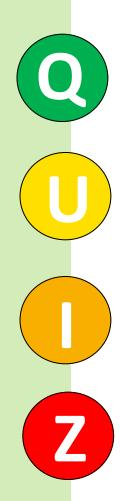


### Thank you for your attention

ingrid.reumert@velux.com

## **Q & A**

Gabor TOTH, European Commission Bogdan ATANASIU, BPIE James DRINKWATER, WGBC – ERN Ingrid REUMERT, VELUX A/S



**Session** 1 – 2 - 3



### **Conclusions:**

Adrian JOYCE, Secretary General, EuroACE



How to make Energy Efficient Buildings more Visible and Attractive?





































### "Quizzing the Stakeholders"

How to make Energy Efficient Buildings more Visible and Attractive?